

QuotedData

BY MARTEN & Cº

PROFESSIONAL

Lar España Real Estate

Real estate | Initiation | 3 December 2020

Built to last

Unlike most of its retail property-focused European peers, Spanish-listed Lar España Real Estate can look to the future with some confidence that it is on the path to recovery, despite the impact of the COVID-19 pandemic. The majority of the group's €1.5bn portfolio of Spanish retail assets are 'dominant' shopping malls and retail parks, with little or no competition and large catchment areas.

Footfall and sales across its portfolio were back up to 96% of 2019 levels following the first lockdown in Spain in March – proving the strength of the assets' locations and their dominant nature. Redevelopments and refurbishments across its portfolio have all but been completed in recent years, bringing the malls in line with an omnichannel retail world and incorporating big data technology.

The company has a strong balance sheet to see out any further COVIDrelated turbulence, with €140m cash reserves – enough, its manager says, to cover all expenses for the next four years.

Considerable annual dividend

Lar España aims to grow its EPRA NAV through active asset management and deliver high returns primarily through the payment of considerable annual dividends.

Year ended	Share price total return (%)	NAV total return (%)	Peer group NAV total return (%)	Morning- star Eur REIT TR (%)
30/11/2016	(10.5)	(6.6)	17.0	11.1
30/11/2017	26.2	17.4	11.9	17.7
30/11/2018	1.4	18.7	8.2	(2.0)
30/11/2019	1.8	14.0	3.3	23.9
30/11/2020	(22.1)	0.0	(4.8)	(11.2)

Source: Bloomberg, Morningstar, Marten & Co

Sector	Real estate
Ticker	LRE SM
Base currency	EUR
Price	€4.85
NAV	€10.79
Premium/(discount)	(55.1%)
Yield	13.0%
Loan to value*	41%
Note*: Based on portfolio valuation	n at 30 June 2020

Share price and discount

Time period 05/03/2014 to 01/12/2020



Source: Bloomberg, Morningstar, Marten & Co

Performance over five years

Time period 30/11/2015 to 30/11/2020



Source: Bloomberg, Morningstar, Marten & Co

This marketing communication has been prepared for Lar España Real Estate by Marten & Co (which is authorised and regulated by the Financial Conduct Authority) and is non-independent research as defined under Article 36 of the Commission Delegated Regulation (EU) 2017/565 of 25 April 2016 supplementing the Markets in Financial Instruments Directive (MIFID). It is intended for use by investment professionals as defined in article 19 (5) of the Financial Services Act 2000 (Financial Promotion) Order 2005. Marten & Co is not authorised to give advice to retail clients and, if you are not a professional investor, or in any other way are prohibited or restricted from receiving this information you should disregard it. Charts and data are sourced from Morningstar unless otherwise stated. Please read the important information at the back of this document.





Contents

Fund profile	3
A differentiated offering	3
Dominant centres	4
Resilient performance during COVID	5
Retailer relationships	6
Strong balance sheet	6
Non-core asset disposals	7
Asset allocation	7
Lagoh shopping centre	8
Bilbao Megapark retail park	9
Gran Vía shopping centre	9
Performance	9
Peer group analysis	10
Dividend	11

Domicile	Spain
Inception date	5 March 2014
Manager	Grupo Lar
Market cap	€462.0m
Shares outstanding	94.8m
Daily vol. (1-yr. avg.)	166.1k shares

Meet with management

Marten & Co will be organising corporate access days with Lar España's manager. For more info and to request a meeting contact Eleanor Richardson (er@martenandco.com).

Analysts

Richard Williams rw@martendandco.com Matthew Read mr@martendandco.com

James Carthew jc@martenandco.com



Fund profile

The company's website is larespana.com

Lar España Real Estate is a SOCIMI (the Spanish equivalent of a listed Real Estate Investment Trust (REIT)) that has been listed on the Madrid Stock Exchange since 5 March 2014.

Lar España was the very first Spanish SOCIMI to be floated. It was also the first listing on the Madrid Stock Exchange for three years, and the first listing of a real estate company in seven years. It was founded at the bottom of the Spanish property cycle when real estate prices were at record lows and the real estate market was entering a new cycle.

The company is focused on investment in real estate assets throughout Spain, mainly in the retail sector. It aims to deliver high returns for its shareholders through the payment of considerable annual dividends and create value by increasing the company's EPRA NAV through active asset management.

The group's portfolio comprises nine shopping centres, five retail parks and a portfolio of 22 supermarkets and was valued at just over €1.5bn on 30 June 2020.

Lar España is exclusively managed by Grupo Lar, a real estate company that has extensive experience in the sector. It boasts a large team of professionals that actively manage the portfolio to maximise its operational efficiency.

A differentiated offering

The COVID-19 pandemic has been particularly hard on the retail sector in 2020. In Spain, all but essential retail was closed during the first wave of infections in March, as part of the government's state of alarm restrictions to curb the spread of the disease. The lockdown was lifted in June, but a new wave in the autumn has seen infection and death rates rise again.

A second state of alarm was declared on 26 October, but this time restrictions were less severe. A national curfew between the hours of 11pm and 6am was implemented and regional governments were given the power to limit the mobility of people in and out of their jurisdictions.

Recent breakthroughs in the race to develop an effective vaccine have been positive and hopes that some form of economic normality will return in 2021 have grown. It is not known, however, whether consumer behavioural trends that developed during lockdown – specifically increased online retailing – will endure.

Structural change in the retail sector has been evident for a number of years and has been accelerated during the pandemic. The e-commerce penetration rate in Spain is forecast to almost double in 2020 compared to 2019. As Figure 1 shows, it had been steadily growing over a number of years, albeit far lower than most other European countries. The saturation of retail space in Spain is far less than in the UK, and therefore the impact of increased online retailing is expected to have less of an impact than has been witnessed in the UK.



30 26.2 24.3 25 199 19.7 20 18.7 15.9 14.3 13.8 **%** 15 12.5 10.9 10.6 9.9 9.9 9.3 10 5.9 57 54 54 5 2.0 0 UK Germany Netherlands France Spain ■2012 ■2019 ■2020 (F) ■2021 (F)

Figure 1: Online retail sales as a percentage of total retail sales

Source: Centre for Retail Research, Marten & Co

There are a number of factors that differentiate Lar España and its portfolio relative to other retail-focused property companies in Europe.

Dominant centres

A lot of the work to futureproof its shopping centres has already been done. It has carried out refurbishments across a significant portion of its malls, boosted leisure provisions to drive footfall and dwell time, and increased omnichannel activities.

The retail landscape is evolving, and store footprints are changing to be focused on the highest footfall locations, where retailers can engage with consumers to showcase their brand. Dominant shopping centres, located in a large catchment area, are important for retailers as they move to an omnichannel strategy. Seven of the nine shopping centres in Lar España's portfolio are classified as dominant, with catchment areas around 350,000 to 400,000 people and no significant competing retail schemes.

To be considered as dominant, the assets must have a gross leasable area above 40,000 sqm, at least 4m visitors per year (footfall), above 90% occupancy levels, and have at least five critical retail operators. All of Lar España's retail parks are also classified as dominant (here, the definition of dominant is at least 20,000 sqm, 3m visitors per year, above 90% occupancy levels).

More information on Lar España's portfolio is on page 7.

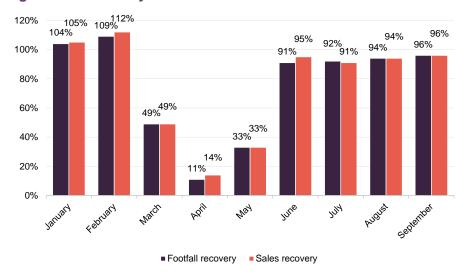
The majority of Lar España's portfolio is classified as 'dominant'



Resilient performance during COVID

The government's response to the COVID-19 pandemic meant that all but essential retail was closed across Spain. This meant more than 75% of Lar España's portfolio by gross lettable area (GLA) was closed. After its centres reopened in June, footfall and sales rates across the portfolio have been encouraging.

Figure 2: Monthly footfall and sales versus same month in 2019



Source: Lar España, Marten & Co

By September, 98% of Lar España's portfolio was open and trading, with footfall and sales at 96% of the level recorded in September 2019. The footfall figure of 96% is well ahead of the ShopperTrak index figure of 80%, proving the strength of the assets' locations and their dominant nature.

Following the new restriction brought in on 26 October, 85.4% of Lar España's portfolio is open and in operation by GLA. Three of its shopping centres (El Rosal, Anec Blau, and Las Huertas) were closed for a two-week period in November, for all but essential retail. In other centres, restaurants were forced to close and operate a take-away service only.

The level of footfall and sales bounce-back experienced after the first lockdown gives the manager confidence in a similar response this time.

The company has worked closely with its tenants to reach an agreement on rent under conditions that the manager says represent a great commitment on both sides. The manager's main priority was to keep occupancy high. As part of negotiations, rent-free periods were given in return for extension to the lease term.

It has reached agreements on rental concessions with 95% of GLA, with the agreements adapted for each tenant. Lar España expects the total cumulative impact on rental income due to COVID-19 to amount to between €19m and €20m. In line with applicable accounting legislation, the impact on revenue will be apportioned on a straight-line basis over the term of each lease agreement of between six and seven years. The negative impact on 2020 revenues is estimated at just under €2m.

In September 2020, footfall and sales across the portfolio was 96% of the level recorded in September last year



Strong tenant relationships is at the core of Lar España's philosophy

The group has cash reserves of €140m, enough to cover expenses for the next four years

Retailer relationships

The manager says Lar España puts a big emphasis on its relationship with tenants. This close relationship helped it negotiate rental concessions early in the pandemic and give it a clear line of sight over the impact on income. It says these negotiations will strengthen its relationship with its tenants and pay dividends over the long-term. This position is in stark contrast to other shopping centre landlords in Europe. Unibail-Rodamco-Westfield, the owner of malls across Europe and the US, for example, has reportedly threatened some of its tenants with legal action over the non-payment of rent.

An example of the impact of its strong tenant relationship, and the dominant nature of its portfolio, is its relative insulation from a big store closure plan by its largest tenant Inditex. One of the biggest fashion retailers in Europe, Inditex (the huge fashion retailer behind Zara) announced in June 2020 that it would close between 1,000 and 1,200 stores across Europe to focus on larger concept stores. Just one store in Lar España's portfolio is on the at-risk list out of 57 units.

Leasing activity across Lar España's portfolio has continued during the pandemic. During the third quarter of the year, brands including Hugo Boss and New Balance opened new stores at the group's Megapark scheme. So far in 2020, Lar España has completed 81 leasing deals including renewals, relocations, re-lettings and new lettings, covering €4.4m of rent and resulting in a 4% uplift in rent.

Strong balance sheet

The group's main priority through the COVID pandemic is cash preservation. All non-essential capital expenditure has been put on hold (most refurbishment projects were completed ahead of the pandemic) along with potential acquisitions. In addition to this, management fees have been reduced during the crisis.

Lar España has €140m in cash and undrawn debt facilities – enough, it says, to cover all expenses for the next four years. Its debt totals €729.3m at an average interest rate of 2.2% and an average debt maturity of 3.3 years. The group's loan to value (net debt divided by gross asset value) is 41%. It has no major debt maturities until 2022 when a €140m bond (issued in 2015) and €114.5m bank debt becomes payable. The manager says that it will most likely replace its bond through a new green loan financing or through the issuance of a new bond, depending on the market conditions.

The company has completed two share buyback programmes, totalling 2.9 million shares, and has a third (for a maximum of 5% of share capital or €45m) ongoing.



Non-core asset disposals

Lar España has around €102m of assets held for sale, with the proceeds to be used to increase cash reserves and reduce leverage. It is looking to sell its supermarkets portfolio, which was valued at €57m at June 2020.

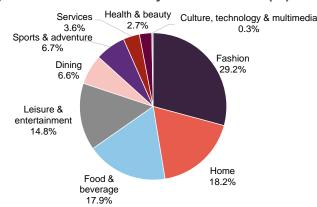
It will also sell the Txingudi and Las Huertas shopping centres. The manager says the company has executed its business plans for both assets and they no longer fit the investment strategy of the company as they are too small.

Asset allocation

Lar España's portfolio was valued on 30 June 2020 at just over €1.5bn. It comprises nine shopping centres, five retail parks and a portfolio of 22 supermarkets. By value and income, the portfolio is split as 65% shopping centre, 31% retail park and 4% supermarket.

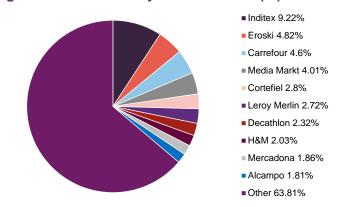
It has a diverse range of tenants, as shown in Figures 3 and 4, with an occupancy rate across the portfolio of 95.2%. Its 10 main tenants account for 36% of the company's rental income, while at 30 September 2020 more than 60% of leases had expiries beyond 2024.

Figure 3: Tenant mix by rental income (%)



Source: Lar España, Marten & Co

Figure 4: Tenants by rental income (%)



Source: Lar España, Marten & Co



Figure 5: Lar España's portfolio

Asset	Location	GLA (sqm)	WAULT (years)	Valuation (€m)*	
Shopping centres					
Lagoh	Seville	69,720	4.7	312.0	
Gran Vía	Vigo	41,453	1.8	166.9	
Portal de la Marina	Alicante	40,334	2.5	126.4	
El Rosal	León	51,152	2.5	110.9	
Ànec Blau	Barcelona	29,028	4.1	102.1	
As Termas	Lugo	35,127	2.0	88.1	
Albacenter	Albacete	26,310	3.0	63.7	
Txingudi	Irún (Guipúzcoa)	10,712	2.2	36.5	
Las Huertas	Palencia	6,267	1.5	11.6	
Retail parks					
Bilbao Megapark	Barakaldo (Bilbao)	81,560	3.0	217.3	
Parque Abadía	Toledo	43,109	1.6	87.5	
Rivas Futura	Madrid	36,447	2.4	67.5	
VidaNova Parc	Sagunto (Valencia)	45,568	3.1	55.4	
Vistahermosa	Alicante	33,763	4.5	50.5	
Supermarkets					
Portfolio of 22 supermarkets	Northern Spain and the Balearic Islands	27,909	10.8	54.1	

Source: Lar España, Marten & Co. Note*: As at 31 December 2019, the last published individual asset valuations. As at 30 June 2020, the whole portfolio was valued at €1,509m

Lagoh shopping centre

Figure 6: Lagoh



Source: Lar España

The largest asset in Lar España's portfolio, the company bought the site of the Lagoh shopping centre in March 2016 for €38.5m and completed the development of the 69,720 sqm mall in 2019. It opened its doors in September 2019 and is home to a range of retailer and leisure brands. The centre comprises 148 stores and produces an annual rent of €17.8m, with an occupancy rate that stands at 99.2%.

It is located in the centre of Seville, the fourth-largest city in Spain, which has a population of 676,000 and 1.5m in the Greater Seville metropolitan area. Despite the demographics, the Lagoh shopping centre is the first dominant shopping centre in the Greater Seville area.

The brand-new shopping centre was designed with technology and sustainability at its core. Technology initiatives at the mall include a sensor system that monitors visitors' flow around the centre and use of space, which can inform prime footfall areas and marketing decisions.

Sustainability features include solar panels providing low-carbon electricity and geothermal technology. Energy provided to the whole complex is 100% renewable



and the scheme has been awarded the BREEAM Sustainability Building Certification.

Bilbao Megapark retail park

Figure 7: Bilbao Megapark



Source: Lar España

Megapark is the largest retail complex in the Basque Country and the fourth largest in Spain, covering a total area of 128,000 sqm, of which Lar España owns 81,560 sqm. It is the only retail park within a radius of 400 kilometres and is the leading scheme in the Bilbao area, with a catchment area of more than 1m people.

Developed in 2007, Lar España bought its holdings in two separate deals in 2015 and 2017 for a combined €178.7m. It was last valued at €217.3m.

Comprised of 81 retail units and 8,200 car parking spaces, Megapark is home to leading international retailers, such as Ikea, Mediamarkt and Leroy Merlin, and hosts the cinema with the highest box-office turnover in the Basque Country.

Gran Vía shopping centre

Figure 8: Gran Vía



Source: Lar España

Located in the largest city in the Pontevedra province, Vigo, the Gran Vía shopping centre has 41,453 sqm of lettable space and is the main shopping centre serving 482,100 people in the catchment area. The mall opened in 2006 and was acquired by Lar España in September 2016 for €141m. The scheme was last valued at €166.9m.

It comprises 121 retail units that are let to a mix of international brands and Spanish companies, with an occupancy rate of 98.6%. Tenants include Zara, H&M, Massimo Dutti and Carrefour. It produces an annual rental income of €10.5m.

During the quarter to the end of September 2020, Lar España completed five leasing deals at the scheme, including letting a 500 sqm unit to fashion retailer Mango and renewing the leases of Misako (90 sqm) and Lotería Post (24 sqm). In total more than €276,000 of annual rent was negotiated.

Performance

Lar España has posted a NAV total return of 48.4% over a five-year period

Lar España's NAV has grown strongly since 2016 and over five years has returned 48.4%. The growth in NAV total return has been down to acquisitions and value accretive asset management initiatives, such as refurbishments and redevelopments, as well as a strong dividend policy. The value of its portfolio has held up relatively well due to the dominant nature of the assets and consistently high occupancy rates, as well as the strong value uplift at its Lagoh shopping centre asset.



155 140 125 110 95 80 65 50 Nov/15 Mar/16 Jul/16 Mar/20 Jul/20 Nov/20 Mar/17 Jul/17 Mar/18 Jul/18 Nov/18 Mar/19 Jul/19 Nov/19 Nov/17 - LRE NAV TR - LRE Price TR Morningstar European REIT TR

Figure 9: Lar España NAV and share price total return (rebased to 100) over five years

Source: Bloomberg, Morningstar, Marten & Co

Peer group analysis

We have put together a comparison of Lar España's listed peers in Europe, including pan-European and country-specific retail landlords and a Spanish peer. The peer group we have assembled consists of: Klepierre, Eurocommercial and Camila – which are pan-European; Hammerson (UK), Deutsche Euroshop (Germany) and Mercialys (France) – which are country-specific; and Merlin – which owns Spanish real estate predominantly in the office sector. We have also used the Morningstar European REIT Index as a comparator.

Figure 10 shows Lar España's short- and long-term performance versus its peers. It has significantly outperformed most over a three-year and five-year period, in NAV terms. In share price total return terms, it has performed markedly better than all its European retail peers for all periods over one year.



Figure 10: Peer group analysis

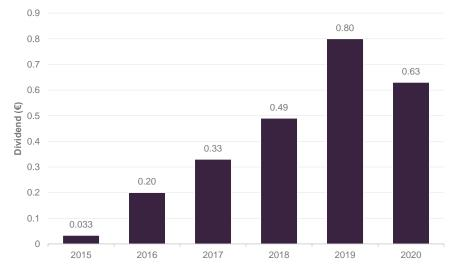
	6-month NAV TR (%)	1-year NAV TR (%)	3-year NAV TR (%)	5-year NAV TR (%)	6-month price TR (%)	1-year price TR (%)	3-year price TR (%)	5-year price TR (%)
Lar España	(2.7)	0.0	35.3	48.4	13.4	(22.1)	(19.6)	(9.2)
Klepierre	(2.3)	(1.0)	15.6	47.9	15.2	(33.2)	(31.1)	(23.3)
Eurocommercial	(2.5)	0.6	7.2	40.1	26.1	(41.8)	(52.2)	(40.4)
Carmila	(9.2)	(7.1)	2.9	-	23.5	(20.4)	(31.2)	-
Hammerson	(23.8)	(32.0)	(35.4)	(20.4)	(35.1)	(83.9)	(89.3)	(90.2)
Deutsche Euroshop	0.0	1.4	8.2	52.1	32.7	(29.9)	(38.8)	(33.6)
Mercialys	(1.6)	(1.0)	10.1	43.5	(9.4)	(38.1)	(51.7)	(39.0)
Merlin	0.5	5.2	43.6	89.9	3.6	(36.3)	(21.8)	(1.4)
Lar España rank	6	4	2	3	5	2	1	2
Morningstar European REIT index	9.3	(11.2)	7.7	19.7	9.3	(11.2)	7.7	19.7

Source: Morningstar, Marten & Co

Dividend

Lar España pays a dividend once a year in accordance with the SOCIMI rules. It has consistently distributed a high level of dividend to shareholders since its launch and declared and paid a dividend of €0.63 per share in April this year, despite the impact of COVID-19. The manager says the dividend for 2021 will be less than in previous years and will depend on the final results and cash levels.

Figure 11: Dividend history



Source: Lar España, Marten & Co



BY MARTEN & Cº



This marketing communication has been prepared for Lar España Real Estate by Marten & Co (which is authorised and regulated by the Financial Conduct Authority) and is non-independent research as defined under Article 36 of the Commission Delegated Regulation (EU) 2017/565 of 25 April 2016 supplementing the Markets in Financial Instruments Directive (MIFID). It is intended for use by investment professionals as defined in article 19 (5) of the Financial Services Act 2000 (Financial Promotion) Order 2005. Marten & Co is not authorised to give advice to retail clients and, if you are not a professional investor, or in any other way are prohibited or restricted from

receiving this information, you should disregard it. The note does not have regard to the specific investment objectives, financial situation and needs of any specific person who may receive it.

The note has not been prepared in accordance with legal requirements designed to promote the independence of investment research and as such is considered to be a marketing communication. The analysts who prepared this note are not constrained from dealing ahead of it but, in practice, and in accordance with our internal code of good conduct, will refrain from doing so for the

period from which they first obtained the information necessary to prepare the note until one month after the note's publication. Nevertheless, they may have an interest in any of the securities mentioned within this note.

This note has been compiled from publicly available information. This note is not directed at any person in any jurisdiction where (by reason of that person's nationality, residence or otherwise) the publication or availability of this note is prohibited.

Accuracy of Content: Whilst Marten & Co uses reasonable efforts to obtain information from sources which we believe to be reliable and to ensure that the information in this note is up to date and accurate, we make no representation or warranty that the information contained in this note is accurate, reliable or complete. The information contained in this note is provided by Marten & Co for personal use and information purposes generally. You are solely liable for any use you may make of this information. The information is inherently subject to change without notice and may become outdated. You, therefore, should verify any information obtained from this note before you use it.

No Advice: Nothing contained in this note constitutes or should be construed to constitute investment, legal, tax or other advice.

No Representation or Warranty: No representation, warranty or guarantee of any kind, express or implied is given by Marten & Co in respect of any information contained on this note.

Exclusion of Liability: To the fullest extent allowed by law, Marten & Co shall not be liable for any direct or indirect losses, damages, costs or expenses incurred or suffered by you arising out or in connection with the access to, use of or reliance on any information contained on this note. In no circumstance shall Marten & Co and its employees have any liability for consequential or special damages.

Governing Law and Jurisdiction: These terms and conditions and all matters connected with them, are governed by the laws of England and Wales and shall be subject to the exclusive jurisdiction of the English courts. If you access this note from outside the UK, you are responsible for ensuring compliance with any local laws relating to access.

No information contained in this note shall form the basis of, or be relied upon in connection with, any offer or commitment whatsoever in any jurisdiction.

Investment Performance Information: Please remember that past performance is not necessarily a guide to the future and that the value of shares and the income from them can go down as well as up. Exchange rates may also cause the value of underlying overseas investments to go down as well as up. Marten & Co may write on companies that use gearing in a number of forms that can increase volatility and, in some cases, to a complete loss of an investment.

QuotedData is a trading name of Marten & Co, which is authorised and regulated by the Financial Conduct Authority.

123a Kings Road, London SW3 4PL 0203 691 9430

www.QuotedData.com

www.martenandco.com

Registered in England & Wales number 07981621, 2nd Floor Heathmans House, 19 Heathmans Road, London SW6 4TJ Edward Marten (em@martenandco.com)

David McFadyen (dm@martenandco.com)

Nick Potts (np@martenandco.com)

INVESTMENT COMPANY RESEARCH:

Matthew Read (mr@martenandco.com)

James Carthew (jc@martenandco.com)

Shonil Chande (sc@martenandco.com)

Richard Williams (rw@martenandco.com)